MONTANA DEPARTMENT OF JUSTICE GAMBLING CONTROL DIVISION

Biennial Report

Fiscal Years 2013 - 2014



and

Report of the

Gaming Advisory Council

December 2014

Gambling Control Division PO Box 201424 Helena, MT 59620

> (406) 444-1971 gcd@mt.gov www.dojmt.gov

Executive Summary

The Gambling Control Division has invested a lot of time and attention over the last two years toward improving the user experience when using online services and automating many other functions through technological advances.

Over the last two fiscal years, the gambling industry has seen moderate growth. The video gambling machine tax collections, a key indicator for the industry, increased 6.17% in fiscal year 2013 but saw a slight (.2%) decline in fiscal year 2014. These tax collections provided \$114 million to the state general fund over the reporting period.

The division issued around 19,000 permits for video gambling machines each fiscal year, with an average of 16,700 machines reporting play each quarter. The peak in number of active machines was seen in fiscal year 2008 (average of 18,350) and has been slowly declining since then.

A number of tribal compacts were re-negotiated during the reporting period including the Crow Tribe of the Crow Reservation, Assiniboine and Sioux Tribes of the Fort Peck Reservation, Northern Cheyenne Tribe of the Northern Cheyenne Reservation, and Chippewa-Cree Tribes of the Rocky Boy's Reservation. The new compacts resulted in an increase in the number of machines allowed and the payout limits.

The Gaming Advisory Council met five times during the reporting period. During those meetings, they discussed a number of topics, appointed subcommittees to provide recommendations on topics that required in-depth research, and reviewed all gambling-related administrative rule proposals. In addition, the Council heard discussions on and voted to support the following statutory change proposals:

Temporary Authority –

 Amend 23-5-115, MCA to allow Gambling Control Division to adopt rules and procedures for temporary operating authority.

Sports Tab Game Boards –

 Amend 23-5-501, MCA to allow for a sports tab game board to be used in conjunction with a series of sports events.

Social Card Games –

o Amend 23-5-112 and 23-5-306, MCA to clarify the definition of social card games.

• Clarification of Authority

 Amend 23-5-113, MCA to clarify Gambling Investigation Bureau agents' authority with respect to Liquor and Tobacco administration, and to serve at the direction of the attorney general.

Calcutta Pool Application Fee –

o Amend 23-5-222, MCA to require a \$25 permit fee for Calcutta pool applications.

Table of Contents

Gambling in Montana	2
Brief History	2
Current Regulation	2
Public Policy	3
Organization and Activities of the Gambling Control Division	4
Operations Bureau	4
Investigations Bureau	6
Technical Services Section	6
Legal Services	7
Gambling Revenue and Permit Fees	8
FY 2013 GCD Distribution of Revenue	11
FY 2014 GCD Distribution of Revenue	11
Tribal Gaming Compacts	12
Status of Compact Negotiations	13
Gaming Advisory Council 2013-2014	15
Report to the Department of Justice and the 2015 Legislature	15
Council Members	15
Gaming Advisory Council Deliberations and Activities	16
Recommendations of the Gaming Advisory Council	20
APPENDIX Video Gambling Machine Activity by County and Municipality	21
Chart 1 Video Gambling by City Fiscal Year 2013	21
Chart 2 Video Gambling by City Fiscal Year 2014	21
Chart 3 Video Gambling by County Fiscal Year 2013	
Chart 4 Video Gambling by County Fiscal Year 2014	23

Gambling in Montana

Brief History

Montana's 1889 Constitution made all forms of gambling illegal. However, illegal gambling always existed in some local jurisdictions. In the 1930s and 1940s, the legislature legalized certain limited forms of gambling. The 1949 Legislature and the attorney general declared a "law enforcement emergency" to crack down on illegal gambling. In 1950, the State Supreme Court ruled that slot machines and punchboards were illegal under the state Constitution.

In 1972, Montana voters approved a new Constitution that allowed the legislature to approve specific gambling activities. The 1973 Legislature legalized bingo, raffles, card games and sports pools. In 1976, the State Supreme Court ruled that video keno was a form of bingo, which marked the beginning of legal video gambling machines. The legislature added video poker to keno in 1985 and, in 1986, voters approved a state lottery. The legislature enacted a 15% tax on video gambling machines in 1987.

Prior to 1989, responsibility for regulating most forms of gambling in Montana rested with local governments. This decentralized system resulted in an inconsistent application of the law regarding gambling activities in the state. Some cities and counties vigorously controlled gambling within their boundaries while other jurisdictions took a more relaxed stance. A consistent approach to gambling regulation was nonexistent.

The 1989 Legislature centralized gambling regulation under the Department of Justice. Statutory duties assigned to the department included adopting administrative rules, licensing gambling providers and activities, collecting and distributing gambling taxes, testing and approving video gambling machines, and enforcing gambling laws.

Current Regulation

The Attorney General is responsible for the Department of Justice which includes the Gambling Control Division. The Gambling Control Division's jurisdiction extends to all forms of gambling except the Montana Lottery and horse racing.

The following gambling activities are regulated by the Division:

- video gambling machines that offer keno, poker, bingo, or line games
- live card games other than blackjack or other banked card games
- live bingo and live keno
- certain sports pool and sport tab games
- Calcutta pools and casino nights

- live fantasy sports leagues
- dice games including shake a day and shaking for music or drinks
- fishing derbies and betting on natural occurrences
- raffles

The Lottery Commission is administratively attached to the Department of Administration and the Board of Horse Racing is attached to the Department of Commerce.

Public Policy

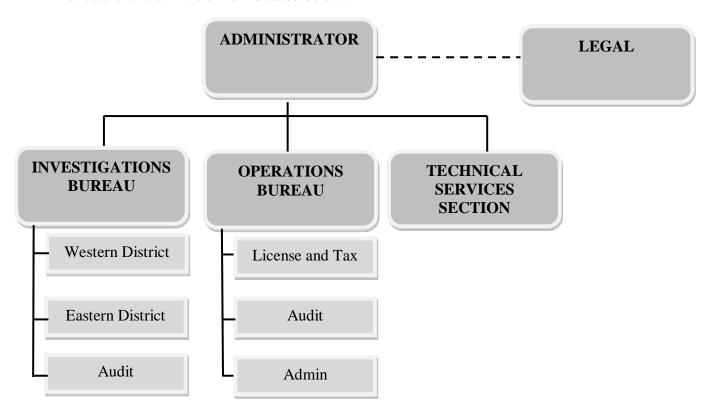
The legislature has adopted the following public policy statement (MCA 23-5-110) with regard to gambling regulation in Montana:

- "(1) The legislature finds that for the purpose of ensuring the proper gambling environment in this state it is necessary and desirable to adopt a public policy regarding public gambling activities in Montana. The legislature therefore declares it is necessary to:
- (a) create and maintain a uniform regulatory climate that assures players, owners, tourists, citizens, and others that the gambling industry in this state is fair and is not influenced by corrupt persons, organizations, or practices;
- (b) protect legal public gambling activities from unscrupulous players and vendors and detrimental influences;
- (c) protect the public from unscrupulous proprietors and operators of gambling establishments, games, and devices;
- (d) protect the state and local governments from those who would conduct illegal gambling activities that deprive those governments of their tax revenues;
- (e) protect the health, safety, and welfare of all citizens of this state, including those who do not gamble, by regulating gambling activities; and
- (f) promote programs necessary to provide assistance to those who are adversely affected by legalized gambling, including compulsive gamblers and their families.
- (2) The legislature adopts the policy that an applicant for a license or permit or other department approval under parts 1 through 8 of this chapter does not have a right to the issuance of a license or permit or the granting of the approval sought. The issuance of a license or permit issued or other department approval granted pursuant to the provisions of parts 1 through 8 of this chapter is a privilege revocable only for good cause. A holder does not acquire a vested right in the license or permit issued or other department approval granted. A license or permit issued under parts 1 through 8 of this chapter may not be sold, assigned, leased, or transferred.
- (3) Revenue to fund the expense of administration and control of gambling as regulated by parts 1 through 8 of this chapter must be derived solely from fees, taxes, and penalties on gambling activities, except the gambling activities of the Montana state lottery and the parimutuel industry."

Organization and Activities of the Gambling Control Division

Most of the Division's staff and resources are dedicated to regulating and taxing video gambling machines. The Division also is responsible for investigating applicants for liquor and gambling licenses and any related illegal activity. Liquor licenses account for half of the work of the licensing, audit, and investigation staff. The Division was authorized for 47 full-time equivalent staff for fiscal year 2014 and 2015. Because the Division has been monitoring its fund balance and was able to capitalize on efficiencies, the division gave up 3.5 FTE during the previous biennium.

The Division Administrator manages the Division's overall operations. In addition to management responsibility, the Administrator supports state negotiations related to tribal gaming compacts and the activities of the Gaming Advisory Council. The organizational structure of the Division is indicated below:



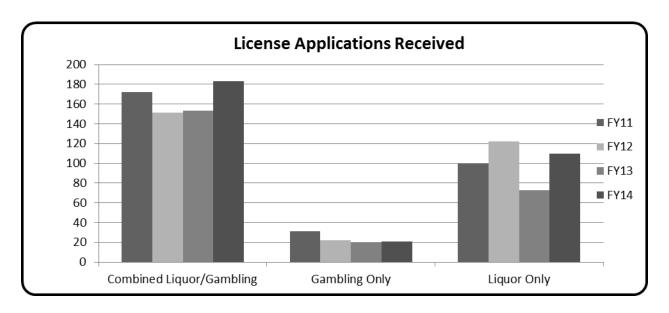
Operations Bureau

The Operations Bureau provides budget preparation and management services for the division and compiles gambling statistics reports that are published by the division. In addition, the bureau includes the License and Tax Section, and the Audit Section.

The License and Tax Section provides the following services:

- processes and issues gambling licenses and permits, including video gambling machine permits
- · collects and distributes license and permit fees
- maintains all license records
- collects gambling taxes, fines and penalties
- processes machine service forms and tracks machine movement in the state

The Gambling Control Division processes both liquor and gambling (new and amended) license applications. The Department of Revenue is responsible for approving and issuing liquor licenses. The License and Tax Section is the first point of contact for all license applications. Overall, the division received 6% fewer license applications over the last two fiscal years as compared to the previous two fiscal years.



The Audit Section is split between the Operations Bureau and the Investigations Bureau, but its functions are the same. With auditors in Billings, Great Falls, Helena and Missoula, the Audit Section provides the following services:

- assists in licensing applicants by conducting financial background reviews
- conducts full financial reviews
- conducts field tax audits
- provides support to the Investigations Bureau in interpreting and analyzing financial documents related to suspected illegal gambling activities

Investigations Bureau

The Gambling Investigations Bureau consists of eight regional field offices, which are organized into two Districts, each managed by a District supervisor. Field offices are located in Billings, Butte, Bozeman, Glasgow, Glendive, Great Falls, Kalispell and Missoula.

The responsibilities of the Investigations Bureau include:

- investigating illegal gambling activity
- investigating video gambling machine tampering, theft, and burglary
- conducting background checks of applicants for a gambling or liquor license
- investigating any violations of laws related to tobacco taxes or the types of tobacco that can be sold
- conducting routine inspections of licensed establishments
- processing applications for temporary card dealer licenses
- inspecting newly constructed or remodeled establishments that sell liquor or allow gambling
- evaluating variations of legal gambling activities submitted for approval
- providing local law enforcement training

The number of gambling and liquor licensing cases completed by the Investigations Bureau remained steady at 786 in fiscal year 2013 and 803 in fiscal year 2014.

Technical Services Section

Technical Services Section personnel are based in Helena with the exception of one machine inspector assigned to Billings and another assigned to Missoula. The Technical Services Section serves as the primary technical resource for approving and testing video gambling machines.

Major responsibilities of the Technical Services Section include:

- testing video gambling software and hardware to be licensed for sale
- providing interpretations of state law and rules to video gambling machine software designers
- testing automated accounting systems
- providing random testing of video gambling machines to ensure that software and hardware are functioning as tested
- tracking the movement of illegal machines in and out of the state

Video gambling machine manufacturers are submitting an increasing number of new games for approval. This increase and changes in technology that allow more complex video gambling machines, have substantially increased the workload for the testing laboratory. The laboratory is primarily supported by testing fees that are paid by the video gambling machine manufacturers.

Legal Services

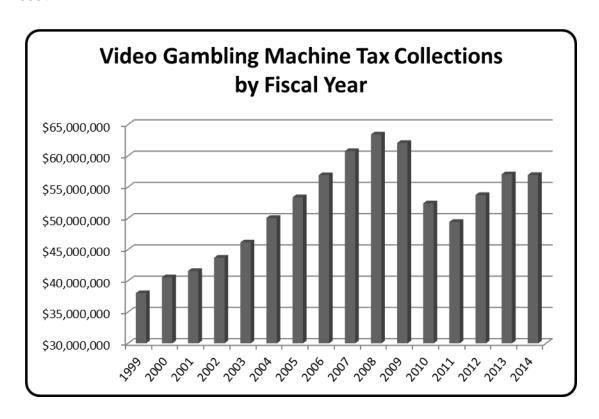
One attorney is assigned to the Gambling Control Division but is administratively attached to the Office of the Attorney General. A division legal secretary provides clerical assistance. The attorney's focus is primarily on administrative action against licensees who violate Montana's gambling laws and rules, and on representing the Division in administrative proceedings. In addition, the division attorney may assist local county attorneys with gambling-related cases that fall within local jurisdictions. If county attorneys decline prosecution of a criminal case, the division attorney may prosecute the case.

Gambling Revenue and Permit Fees

Video Gambling Machine Gross Income Tax – The Video Gambling Machine Gross Income Tax is the most significant source of gambling revenue, and all of the tax is distributed to the state general fund. This 15% tax is applied to the income from line game, keno, and poker video gambling machines. Gross machine income is the total receipts from a machine, less the machine's cash payouts. For example, if during a day \$100 is inserted and played on a video gambling machine and \$60 is cashed out, the gross income for the day would be \$40. The tax would be 15% of that \$40, or \$6.

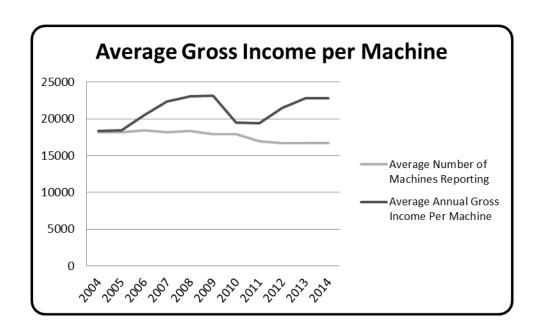
In fiscal year 2013, the Video Machine Gross Income Tax generated \$57.05 million for the state general fund which represented a 6.17% increase as compared to the amount collected in fiscal year 2012. The tax stabilized after two years of significant increases and reached \$56.94 million in fiscal year 2014 a 0.2% decrease compared to fiscal year 2013.

The following chart indicates the video gambling machine tax collection trend since 1999:



Average gross income for video gambling machines per fiscal year is indicated in the following chart:

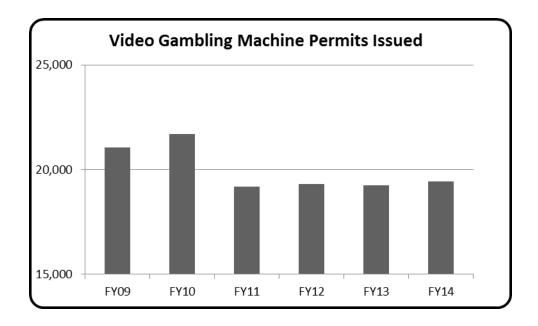
Fiscal Year	Average Number of Machines Reporting	Total Annual Gross Income	Average Annual Gross Income Per Machine
2004	18,192	\$333,827,800	\$18,350
2005	18,176	\$334,495,456	\$18,403
2006	18,420	\$378,827,999	\$20,566
2007	18,130	\$405,072,813	\$22,343
2008	18,350	\$422,829,120	\$23,042
2009	17,898	\$413,771,093	\$23,118
2010	17,892	\$349,259,553	\$19,520
2011	16,958	\$329,559,473	\$19,434
2012	16,649	\$358,218,613	\$21,516
2013	16,695	\$380,329,860	\$22,781
2014	16,684	\$379,607,573	\$22,753



Other Gambling Taxes – In addition to the Video Machine Gross Income Tax, the Division collects taxes on live keno, live bingo, and sports tabs. Live bingo and live keno are taxed at the rate of 1% of gross proceeds and all of the tax collected is distributed to local government. Total collections are generally around \$10,000 per year.

Sports tab cards are taxed at a flat rate of \$1 per card and the Division retains all of the tax. Historically, this has been a regionally located activity and generally produces collections of less than \$5,000 annually.

Permit Fees – The Gambling Control Division also collects a number of permit fees related to licensing gambling activities. The most significant permit fee is the \$240 per year basic fee for each video gambling machine. The fee is split to provide \$100 to local government where the machine is located and \$140 to the Gambling State Special Revenue Fund. If a video gambling machine is permitted after the first quarter of the fiscal year, the fee is prorated by quarter.



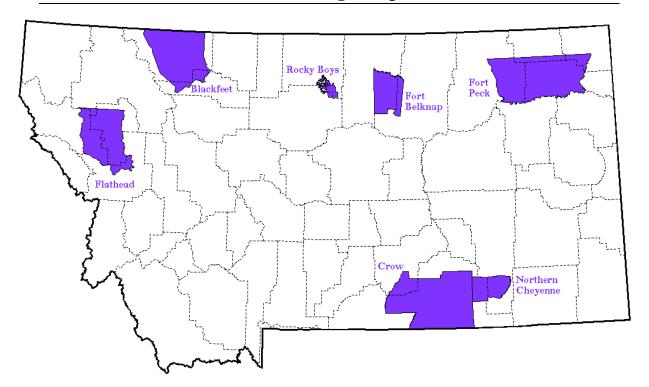
The number of video gambling machine permits issued has been very steady for the last four years, hovering around 19,000 permits issued during each fiscal year.

The following table sets out the distribution of gambling revenue and fees to state and local governments for fiscal years 2013 and 2014:

FY 2013 GCD Distribution of Revenue								
			Distribution of Funds					
Revenue Source	Tot	tal Collected	Lo	cal Govt.		GCD	Gene	eral Fund
Antique Slot Machine Dealer	\$	-			\$	-		
Bingo & Keno Permit Fees	\$	16,615			\$	16,615		
Card Dealer License Fees	\$	15,835			\$	15,835		
Card Room Contractor Fees	\$	7,500			\$	7,500		
Card Table Permit Fees	\$	79,230	\$	51,900	\$	27,330		
Card Tournament Fees	\$	2,360			\$	2,360		
Casino Night Permit Fees	\$	1,010			\$	1,010		
Fines/Penalties	\$	82,009					\$	82,009
Lab Test Fees	\$	244,693			\$	244,693		
Live Bingo & Keno Tax	\$	10,318	\$	10,318				
Manufacturer/Route Operator License Fees	\$	93,236			\$	93,236		
Operator License Fees	\$	71,548			\$	71,548		
Sports Tab Tax	\$	5,039			\$	5,039		
VGM Gross Income Tax	\$	57,049,479					\$57	,049,479
VGM Permit Fees	\$	3,923,590	\$1	,782,666	\$2	,140,924		
Totals	\$	61,602,462	\$1	,844,884	\$2	,626,090	\$57	,131,488
Percent of Total		100.00%		2.99%		4.26%		92.74%

FY 2014 GCD Distribution of Revenue								
			Distribution of Funds					
Revenue Source	To	tal Collected	Loc	cal Govt.		GCD	Gene	eral Fund
Antique Slot Machine Dealer	\$	-			\$	-		
Bingo & Keno Permit Fees	\$	17,135			\$	17,135		
Card Dealer License Fees	\$	13,445			\$	13,445		
Card Room Contractor Fees	\$	8,427			\$	8,427		
Card Table Permit Fees	\$	76,973	\$	50,300	\$	26,673		
Card Tournament Fees	\$	13,750			\$	13,750		
Casino Night Permit Fees	\$	915			\$	915		
Fines/Penalties	\$	66,842					\$	66,842
Lab Test Fees	\$	299,544			\$	299,544		
Live Bingo & Keno Tax	\$	8,735	\$	8,735				
Manufacturer License Fees	\$	86,415			\$	86,415		
Operator License Fees	\$	91,837			\$	91,837		
Sports Tab Tax	\$	3,019			\$	3,019		
VGM Gross Income Tax	\$	56,940,050					\$56	,940,050
VGM Permit Fees	\$	4,207,080	\$1	,752,950	\$2	,454,130		
Totals	\$	61,834,167	\$1.	,811,985	\$3	,015,290	\$57	,006,892
Percent of Total		100.00%		2.93%		4.88%		92.19%

Tribal Gaming Compacts



The Indian Gaming Regulatory Act (IGRA) enacted by Congress in 1988 directs the State, upon the request of a tribe, to enter into negotiations for the conduct of class III gaming on Indian Reservations. Class III gaming, as defined under IGRA, includes video gambling machines and other casino-style games. No class III gaming, by tribal members or nonmembers, can be conducted on the reservation unless a compact is in place.

A team of representatives from the Governor's Office negotiates state-tribal compacts for the State on behalf of the Governor.

In existing tribal compacts, the State has negotiated the same types of games that are legal in Montana. With regard to conditions of play, the State has agreed to various payouts of up \$5,000 for a limited number of tribally owned video gambling machines. The State has also agreed to allow a total number of video gambling machines on the reservation rather than limiting tribes to a specific number of machines to be placed in each tribal premise. State-licensed (e.g. non-tribal) facilities are limited to payouts of \$800 and may have no more than 20 video gambling machines.

In recent years, most tribes have introduced class II video gambling machines. The class II machines resemble class III video gambling machines but are not subject to a state

compact because they are considered electronic aids to the play of bingo. The class II video gambling machines can be operated without a state-tribal gaming compact.

Status of Compact Negotiations

Blackfeet Tribe of the Blackfeet Reservation – A compact with the Blackfeet Tribe was terminated in 1997 after being in place for only a brief period of time. Negotiations with the Blackfeet Tribe began in June 2005 and another negotiation session was conducted in 2008, but did not result in a new gaming compact. Currently, the Blackfeet Nation operates the Glacier Peaks Casino, which offers class II gambling, in Browning.

Crow Tribe of the Crow Reservation – On February 7, 2014, the US Department of Interior published its approval of the 8th Amendment to the gaming compact with the Crow Tribe. The compact was originally entered into in 1998, and was scheduled to expire in 2003. A series of amendments continued the agreement, and now this 8th Amendment to the compact extends the agreement for another 15 years, or until a new compact is signed, whichever occurs first. The Amendment calls for the parties to begin negotiations toward a new compact upon its approval by the Secretary of Interior.

Under the terms of the 8th Amendment to the compact, the number of Class III video gambling machines the Tribe may offer was increased from 400 to 925. Of those Class III video gambling machines, up to 1/3 may be categorized as "high stakes," with wagers up to \$50 per play, and prizes up to \$5,000 per wager. The remaining two-thirds of the Class III video gambling machines are categorized as "regular stakes," with wagers up to \$10 per play, and prizes up to \$3,000 per wager.

Salish & Kootenai Tribes of the Flathead Reservation – The State and the Tribes entered into a five-year compact in 2001 which expired on November 30, 2006. The Tribes and the state negotiating team entered into negotiations in March 2006. Negotiations did not result in a new compact or an extension of the existing compact. On November 30, 2006, video gambling machine permits for 37 state-licensed gambling locations were canceled and all video gambling machines were removed from the reservation. The Tribes now operate the Kwa Taq Nuk and Gray Wolf Peaks casinos that offer class II video gambling machines and card games. There have been no negotiations since 2006.

Gross Ventre & Assiniboine Tribes of the Fort Belknap Reservation – The State and the Fort Belknap Indian Community Council signed a state-tribal gaming compact in August 2007. This is the first gaming compact signed between the Tribes and the State

since IGRA was signed into law in 1988. Under the agreement, the Tribes may have up to 400 Class III video gambling machines with a maximum wager of \$5 and maximum payout of \$2,000.

Assiniboine & Sioux Tribes of the Fort Peck Reservation – In December 2012, the State and the Assiniboine and Sioux Nations of Fort Peck signed a new Class III gaming compact, which was approved by the U.S. Department of Interior on December 20, 2012. In addition to other forms of gambling that are legal in Montana, the 2012 compact allows up to a total of 750 Class III machines to be operated within the Reservation, which includes maximum wagers of \$10 and maximum payouts of \$2,500 for "regular stakes" machines. The compact also provides that up to 20% of the Class III machines on any premises may be "high stakes" which may have a maximum wager of \$50 and a maximum payout of \$5,000.

Northern Cheyenne Tribe of the Northern Cheyenne Reservation – In January 2013, the Northern Cheyenne Tribe and the State of Montana signed a new Class III gaming compact, which was approved by the U.S. Department of Interior on March 8, 2013. In addition to other forms of gambling that are legal in Montana, the 2013 compact allows to be operated within the Reservation up to 750 Class III machines at tribal casinos located within the Reservation and on the Tongue River Reservoir Trust Lands. The compact provides for maximum payouts of \$3,000.

Chippewa-Cree Tribes of the Rocky Boy's Reservation – In December 2012, the State and the Chippewa Cree Nation signed a new Class III Tribal-State Gaming Compact, which was approved by the U.S. Department of Interior on February 4, 2013. In addition to other forms of gambling that are legal in Montana, the 2012 compact allows to be operated within the Reservation up to 750 Class III machines, with maximum wagers of up to \$10. The compact provides for maximum payouts of \$3,000 in up to 500 machines, and maximum payouts of \$5,000 in up to 250 machines.



2013 - 2014 Gaming Advisory Council Report to the Department of Justice and the 2015 Legislature

Council Members:

NAME	REPRESENTING	LOCATION
Tim Carson (Vice-Chair)	Gaming Industry	Billings
Jed Fitch	Local Government	Dillon
Mike Kenneally	Gaming Industry	Butte
Mark Kennedy (Chair)	Public at Large	Billings
Bob McAnally	Native Americans	Poplar
Steve Morris	Gaming Industry	Helena
Kevin Myhre	Local Government	Lewistown
Rep. Casey Schreiner	Legislature (House)	Great Falls
Sen. Jon Sonju	Legislature (Senate)	Kalispell

The Gaming Advisory Council is authorized by statute (2-15-2021, MCA).

The statutory duties assigned to the Gaming Advisory Council (GAC) are:

- to hold meetings and incur necessary expenses to study all aspects of gambling in Montana
- to review and comment on administrative rules proposed by the Department
- to submit a biennial report to the Department of Justice and the Legislature with recommendations regarding the state's gambling laws and the Department's administrative rules and operations

The GAC has nine members: one member each from the Senate and House of Representatives, one public member, two local government representatives, one Native American representative and three gaming industry representatives. The President of the Senate and the Speaker of the House appoint the legislators to the Council, while the Attorney General selects the remaining members. Each member serves a three-year term.

In 2013, the leadership of the House of Representatives appointed Representative Casey Schreiner and the leadership of the Senate appointed Senator Jon Sonju both to two-year terms.

Other appointments to the Council include:

- Tim Carson, Mark Kennedy, Bob McAnally, and Kevin Myhre were appointed to serve until January 2016.
- Steve Morris, Jed Fitch, and Mike Kenneally were appointed to serve terms until January 2017.

Gaming Advisory Council Deliberations and Activities

This section provides a brief summary of each of the meetings that took place in the interim between the 2013 and 2015 legislative sessions. The minutes of all Gaming Advisory Council Meetings are available on the Justice Department website at https://dojmt.gov/gaming/gaming-advisory-council/.

June 28, 2013 – The first meeting following the legislative session was held in Helena. The Council reviewed the liquor and gambling legislation that the 2013 Legislature acted upon. The Council discussed the proposed rule changes to implement the new legislation regarding large-stakes and small-stakes card tournaments, sports pool bet and payout limit increases, and poker pot limit increase along with a few miscellaneous rules proposed for clarification/clean up. A motion was made to approve the proposed rules as presented with the exception of leaving the retention period for sports pool cards at 30 days instead of the proposed one-year retention period. The motion passed unanimously.

It was determined that the Sports Pool Subcommittee would be retained to continue their work and Representative Schreiner was named Chairman.

It was announced that Joe Bryce, Eastern District Supervisor, was appointed to be the Montana member of the Poker Tournament Director's Association.

Issues identified as future topics of discussion included:

- o Sports-related wagering: pools and Calcutta's
- Amusement games
- o Promotional games
- Special revenue used fund the agency
- o Temporary Authority for gambling operator licenses

October 25, 2013 – The Council met in Bozeman to further discuss the issues brought up during the June meeting.

Administrator Ask highlighted the recent division activity which included a description of two projects they are working on:

- Online license application process (with Liquor Control) on Taxpayer Access Point (TAP), and
- Developing requirements and testing the first Tier 1 system (automated video gambling machine meter reporting system).

The Sports Pool Subcommittee reported that they were considering amending the definition of "multiple competitor sports pool board" to allow multiple teams. The subcommittee is also considering amendments for sports tab games and the Gaming Industry Association's (GIA) suggested changes to the "selected point sports pool board".

There were brief discussions regarding temporary authority for gambling operator licenses, promotional games (specifically "pick-the-winners"), Gambling Control Division funding, and sports pool and tab board accounting processes but no action was taken by the Council.

<u>January 10, 2014</u> – This Council meeting was held in Helena and was the last meeting for long-time member John Tooke. Tooke was recognized for his many years of service to the Council and Mike Kenneally, appointed to take Tooke's position on the Council, was introduced.

There was a discussion of "Pick-the-Winners" promotional activity and the concerns a few media groups have raised with the division. The issues center on Internet usage and limitations on the prizes. A Promotional Games of Chance Subcommittee was appointed to further discuss this issue along with the whole Promotional Games of Chance administrative rule.

During a review of the draft administrative rules, a concern with the \$25 maximum entry fee on sports pool boards was brought up. While there was good discussion, there was no resolution. A request was made by the Council to keep it on the agenda for future meetings.

The division engaged the Council in a discussion about Calcutta permit fees. Currently there are no fees required for this permit but there is a considerable amount of staff time

spent reviewing and approving these applications. The division suggests including a \$25 Calcutta application fee in the DOJ/GAC bill which, if passed, would help offset the costs associated with processing these permits.

<u>May 2, 2014</u> – The last meeting of fiscal year 2014 was held in Helena. The division provided a demonstration of the Taxpayer Access Point portal functionality developed for gambling operator (and alcoholic beverage) online license applications and license renewals.

Administrator Ask announced that the request to add temporary authority to the gambling code had been endorsed by the Council and the Attorney General's office, so a short amendment to the statute would be included in the DOJ/GAC bill. If passed, the division will work with the Liquor Control Division to draft administrative rules.

The Council heard a presentation from the Department of Revenue regarding unclaimed sports pool or sports tab game pots. It was explained that after five years, unclaimed pots have to be turned over to the state as unclaimed property.

The Council also heard a presentation by a fundraising organization for St. Jude Children's Hospital. The focus of the presentation was to elicit support for legislation that would allow nonprofits to accept credit card payments for their raffle tickets.

The division reviewed draft administrative rules with the Council. The Council supported all proposed rules, but voted (5 in favor, 2 opposed) to postpone the proposed rule amendments on 23.16.201 and 23.16.1926.

There was a discussion on management agreements and the current definition of manager. It was suggested that the division review the definition of manager and be more specific. It was determined that the topic would remain open.

<u>September 26, 2014</u> – The last meeting during the reporting period took place in Missoula. The Council heard various updates from the division on statistics, projects, and activities. Administrator Ask reviewed the proposed statute amendments. The Council voted in favor of including all proposed amendments into the DOJ/GAC bill in the upcoming legislative session (see "Recommendations of the Gaming Advisory Council" for a description of proposed amendments).

The Council heard a report from the Promotional Games of Chance Subcommittee. The division proposed to amend the "pick-the-winners" promotional game section to no

longer limit non-gambling/liquor businesses to the \$100 prize maximum. In addition, the subcommittee recommended increasing the \$100 limit gambling/liquor operators currently have to \$800. A motion was made and passed unanimously to amend the proposal by leaving the limit at \$100 for gambling/liquor operators. The amended recommendation of the subcommittee was supported by the Council.

The \$25.00 bet limit on sports pool/sports tab boards was on the agenda again this meeting. Administrator Ask indicated that he discussed the issue with the Attorney General and that AG Fox does not want to remove the \$25 sports pool bet limit.

Investigations Bureau Chief, Dave Jeseritz, stated that the Division wants to help the gambling industry with prevention and safety. Because data on theft/robbery incidents that occur at licensed gambling locations is currently not tracked statewide, the division would like to be notified of incidents to assist and educate licensees about preventing potential problems. The method of reporting that information to the division is still under discussion.

At the request of the Council, the Division analyzed its definition of manager and requirements for managers to be disclosed by applicants or licensees. Through that analysis, the division determined that further evaluation was needed. A working group consisting of the Division, Industry representatives, and the Liquor Control Division was appointed to continue these discussions and prepare a proposal for the next meeting.

Recommendations of the Gaming Advisory Council

Statutory changes recommended by the Gaming Advisory Council are set out below:

• Temporary Authority –

- Amend 23-5-115, MCA to allow Gambling Control Division to adopt rules and procedures for temporary operating authority.
 - Temporary operating authority would allow an applicant to operate under a gambling license before the application process is complete under certain circumstances.

• Sports Tab Game Boards –

- Amend 23-5-501, MCA to allow for a sports tab game board to be used in conjunction with a series of sports events.
 - This is currently allowed for sports pool boards, so passage of this amendment will create consistency between the two types of sports boards.

Social Card Games –

 Amend 23-5-112 and 23-5-306, MCA to clarify the definition of social card games.

Clarification of Authority

- Amend 23-5-113, MCA to clarify Gambling Investigation Bureau agents' authority with respect to Liquor and Tobacco administration, and to serve at the direction of the attorney general.
 - There will be no change in practice or procedure by the passage of this amendment. It is proposed for clarification only.

Calcutta Pool Application Fee –

 Amend 23-5-222, MCA to require a \$25 permit fee for Calcutta pool applications.

APPENDIX

Fisc	Fiscal Year 2013 Video Gambling by City						
CITY	Number of Video Gambling Machines	Estimated Population (7/1/2013)	Average persons per VGM	Number of Gambling Locations	Video Gambling Tax Collected		
Belgrade	203	7,620	38	14	\$776,904		
Billings	2,586	109,059	42	132	\$10,135,946		
Bozeman	502	39,860	79	39	\$1,776,474		
Columbia Falls	208	4,796	23	11	\$637,771		
Deer Lodge	158	3,088	20	9	\$320,004		
Dillon	140	4,219	30	14	\$347,535		
Glendive	213	5,363	25	12	\$592,303		
Great Falls	1,675	59,351	35	99	\$5,170,840		
Hamilton	274	4,556	17	16	\$796,361		
Havre	379	9,771	26	25	\$956,454		
Helena	741	29,596	40	46	\$3,111,373		
Kalispell	611	20,972	34	32	\$2,544,148		
Laurel	205	7,036	34	11	\$792,154		
Lewistown	200	5,902	30	16	\$534,767		
Livingston	190	7,136	38	16	\$595,673		
Miles City	358	8,646	24	25	\$1,000,037		
Missoula	1,180	69,122	59	77	\$4,396,206		
Sidney	228	6,253	27	16	\$1,442,152		
Whitefish	165	6,649	40	11	\$514,497		

Fiscal Year 2014 Video Gambling by City						
CITY	Number of Video Gambling Machines	Estimated Population (7/1/2013)	Average persons per VGM	Number of Gambling Locations	Video Gambling Tax Collected	
Belgrade	217	7,620	35	14	\$778,270	
Billings	2,574	109,059	42	128	\$10,104,437	
Bozeman	441	39,860	90	36	\$1,851,650	
Columbia Falls	196	4,796	24	11	\$653,088	
Deer Lodge	129	3,088	24	10	\$340,506	
Dillon	141	4,219	30	15	\$335,380	
Glendive	190	5,363	28	12	\$641,009	
Great Falls	1,604	59,351	37	96	\$5,311,237	
Hamilton	276	4,556	17	16	\$784,440	
Havre	373	9,771	26	25	\$910,110	
Helena	780	29,596	38	46	\$3,091,257	
Kalispell	643	20,972	33	34	\$2,597,477	
Laurel	205	7,036	34	11	\$746,106	
Lewistown	175	5,902	34	15	\$514,326	
Livingston	186	7,136	38	17	\$612,614	
Miles City	301	8,646	29	26	\$1,022,096	
Missoula	1,210	69,122	57	77	\$4,306,890	
Sidney	205	6,253	31	15	\$1,417,548	
Whitefish	173	6,649	38	12	\$520,023	

Fiscal Yea	r 2013 Video Ga	mbling by	County
COUNTY	Number of Video Gambling Machines	Number of Gambling Locations	Video Gambling Tax Collected
BEAVERHEAD	170	22	\$375,472
BIG HORN	182	11	\$482,287
BLAINE	99	11	\$179,001
BROADWATER	139	11	\$387,867
CARBON	234	22	\$522,649
CARTER	10	2	\$14,875
CASCADE	2,055	134	\$5,886,595
CHOUTEAU	75	13	\$109,685
CUSTER	382	28	\$1,031,321
DANIELS	64	8	\$66,012
DAWSON	254	17	\$801,412
DEER LODGE	339	31	\$692,287
FALLON	89	8	\$253,213
FERGUS	237	26	\$580,566
FLATHEAD	1,466	93	\$4,635,847
GALLATIN	950	86	\$2,982,935
GARFIELD	14	2	\$30,870
GLACIER	180	11	\$483,421
GOLDEN VALLEY	16	4	\$30,975
GRANITE	46	6	\$69,072
HILL	467	34	\$1,157,641
JEFFERSON	170	17	\$373,820
JUDITH BASIN	25	5	\$40,268
LAKE	26	5	\$23,842
LEWIS AND CLARK	1,095	81	\$4,057,646
LIBERTY	24	4	\$23,565
LINCOLN	623	41	\$1,168,735
MADISON	111	18	\$170,639
MCCONE	49	6	\$50,210
MEAGHER	62	9	\$102,066
MINERAL	215	15	\$335,824
MISSOULA	1,603	115	\$5,505,631
MUSSELSHELL	89	7	\$203,766
PARK	311	30	\$816,773
PETROLEUM	5	2	\$3,578
PHILLIPS	123	16	\$239,298
PONDERA	81	12	\$226,861
POWDER RIVER	60	5	\$112,456
POWELL	178	13	\$336,331
PRAIRIE	31	4	
RAVALLI	523		\$19,802 \$1,385,615
RICHLAND	327	40	\$1,365,615
ROOSEVELT	337	23	
		20	\$1,704,704
ROSEBUD SANDERS	202	21	\$433,167
	220	17	\$384,664
SHERIDAN SILVER BOW	192	14	\$482,164 \$3,170,038
	1,177	93	\$3,170,928
STILLWATER	176	16	\$426,832 \$126,535
SWEET GRASS	66	7	\$136,535
TETON	99	13	\$146,280 \$204,844
TOOLE	170	19	\$391,841
TREASURE	7	2	\$6,533
VALLEY	166	20	\$378,775
WHEATLAND	59	8	\$119,811
WIBAUX	40	3	\$149,267
YELLOWSTONE	2,979	162	\$11,352,744
GRAND TOTAL	19,089	1,463	57,238,484

BLAINE	Fiscal Year 2014 Video Gambling by County							
BIG HORN BICAINE BICHORN BICHORN BICHORN BICHORN BICHORN BROADWATER 106 11 S178-395 BROADWATER 133 10 S374-226 CARBON 248 24 S490,785 CARBON 248 24 S490,785 CASCADE 1,987 134 S6,016,152 CASCADE CUSTER 331 30 S1,039,547 CUSTER 331 30 S1,039,547 CASCADE CUSTER 331 30 S1,039,547 CASCADE CUSTER 331 30 S1,039,547 S68,193 DEER LODGE 307 31 S642,322 CASCADE CAS	COUNTY	Gambling	Gambling					
BLAINE 106 11 \$179.835 BROADWATER 133 10 \$374.226 CARBON 248 24 \$490,785 CARTER 10 2 \$10.250 CASCADE 1,987 134 \$6.016.150 CHOUTEAU 67 12 \$10.590 CHOUTEAU 67 12 \$10.590 CHOUTEAU 67 12 \$10.590 CUSTER 331 30 \$1.03.947 DANIELS 88 8 8 \$52.228 DAWSON 231 17 \$856.193 DEER LODGE 307 31 \$442.22 FALLON 85 9 \$236.098 FERGUS 207 25 \$569.969 FLATHEAD 1,541 98 \$4,800,901 GALLATIN 911 84 \$3.00.257 GALLATIN 911 84 \$3.00.257 GARFIELD 13 2 \$2 \$2.234 CLACIER 160 11 \$423.054 GOLDEN VALLEY 17 4 \$32.148 GRANITE 46 7 \$35.327 HILL 458 33 \$1.071.948 LIBERTY 23 4 \$21.611 LINCOLN 562 40 \$1.73.737 LEWIS AND CLARK 1,142 83 \$4.80.80 JEFFERSON 145 16 \$337.302 LIEWIS AND CLARK 1,142 83 \$4.80.80 LIBERTY 23 4 \$21.611 LINCOLN 562 40 \$1.775.204 MADISON 133 18 \$777.307 MCCONE 53 7 \$572.33 MCAGNER 114 53 \$4.80.80 MIRSPALL 115 15 \$24.04.04 MISSOLLA 1,163 114 \$5.325.726 MIS	BEAVERHEAD	170	23	\$362,405				
BROADWATER 133 10 \$374,226 CARBON 248 24 \$490,755 CASCADE 1,987 134 \$6,016,152 CASCADE 1,987 134 \$6,016,152 CHOUTEAU 67 12 \$105,000 CUSTER 331 30 \$1,039,947 DANIELS \$8 8 \$82,222 DAWSON 231 17 \$868,193 DEER LOGE 307 31 \$642,322 FERGUS 207 25 \$56,967 FEALLON 85 9 \$360,967 FEATHEAD 1,541 98 \$4,800,967 GALLATIN 911 84 \$3,302,278 GAFIELD 13 2 \$32,836 GLACIER 160 11 \$420,054 GALATIN 911 84 \$33,02,278 GALATIN 911 84 \$33,02,278 GAFIELD 13 2 \$32,23,44 GALCIER <td>BIG HORN</td> <td>157</td> <td>10</td> <td>\$458,298</td>	BIG HORN	157	10	\$458,298				
BROADWATER 133 10 \$374,226 CARTER 10 248 24 \$490,785 CARTER 10 2 \$10,250 CASCADE 1,997 134 \$6,015,152 CHOUTEAU 67 12 \$10,500 CUSTER 331 30 \$1,039,547 DANIELS 58 8 8 \$62,225 DAWSON 231 17 \$858,193 DEER LOGE 307 31 \$642,322 FERGUS 207 25 \$569,967 FEALTHEAD 1,541 98 \$480,996 FERGUS 207 25 \$569,967 FLATHEAD 11,541 98 \$480,996 GALATIN 911 84 \$3,002,578 GLACIER 160 11 \$423,054 GALATIN 911 84 \$3,002,578 GLACIER 160 11 \$423,054 GALATIN 911 84 \$3,002,578	BLAINE	106	11	\$178,935				
CARDON 248 24 \$490,785 CARTER 10 2 \$10,280 CASCADE 1,987 134 \$6,016,152 CHOUTEAU 67 12 \$105,900 CUSTER 331 30 \$10,399,547 DANIELS 58 8 \$52,228 DAWSON 231 17 \$856,193 DEER LODGE 307 31 \$842,322 FALLON 85 9 \$236,098 FERGUS 207 25 \$562,967 FLATHEAD 1,541 98 \$4,800,907 GARFIELD 13 2 \$32,834 GLACIER 160 11 \$420,064 GOLDEN VALLEY 17 4 \$32,149 GRANITE 46 7 \$53,927 HILL 468 3 \$10,71,940 JEFFERSON 145 16 \$36,302 JUDITH BASIN 36 7 \$47,437 LEWIS AND CLARK	BROADWATER							
CARTER 10 2 \$10,250 CASCADE 1,967 134 \$6,016,152 CASCADE 1,967 134 \$6,016,152 CROHOUTEAU 67 12 \$106,906 CUSTER 331 30 \$1,039,547 CANNELS 68 8 8 \$62,328 DAWSON 231 17 \$858,193 DEER LODGE 307 31 \$62,325 FALLON 85 9 \$230,098 FERGUS 207 25 \$66,967 FLATHEAD 1,541 98 \$4,800,901 GALLATIN 911 84 \$3,092,578 CARFIELD 13 2 \$32,834 CALCIER 160 111 \$423,054 GOLDEN VALLEY 177 4 \$32,148 GOLDEN VALLEY 177 4 \$32,148 COLDEN VALLEY 177 4 \$32,148 CARRITE 46 7 \$53,927 HILL 458 33 \$1,071,904 LAKE 33 3 \$1,071,904 LAKE 33 3 \$6 \$17,337 LEWIS AND CLARK 1,142 83 \$4,066,811 LIBERTY 23 4 \$21,611 LINCOLN 562 40 \$1,175,284 MADISON 133 18 \$176,707 MADISON 143 10 \$20,457 MADISON 144 \$54,224 MADISON 153 176 \$32,247 MINERAL 237 16 \$322,247 MINERAL 237 16 \$322,247 MINERAL 237 16 \$322,247 MINERAL 131 10 \$20,457 MINERAL 133 10 \$20,528 MADISON 134 145 MINERAL 135 10 \$20,528 MADISON 144 \$54,52,247 MINERAL 145 23 3 \$23,044 MINERAL 145 23 3 \$32,044 MINERAL 151 10 \$20,457 MINERAL 152 10 \$30,20 MINERAL 151 10 \$20,457 MINERAL 15	CARBON							
CASCADE 1,987 134 \$6,016,152 CHOUTEAU 67 12 \$105,906 CUSTER 331 30 \$11,039,547 DANIELS 58 8 8 \$62,328 DAWNSON 231 17 \$8685,193 DEER LODGE 307 31 \$642,322 FALLON 85 9 \$236,098 PERROUS 207 25 \$662,967 FLATHEAD 1,541 98 \$4,800,907 GALLATIN 991 84 \$3,092,576 GALLATIN 991 84 \$3,092,576 GALLATIN 991 84 \$3,092,576 GARFIELD 13 2 2 \$32,834 GALACIER 160 11 \$420,054 GALARITE 46 7 \$53,927 HILL 458 GRANITE 46 7 \$53,927 HILL 458 33 \$1,107,1940 JEFFERSON 145 16 \$337,302 JUDITH BASIN 36 7 \$47,147 LAKE 33 6 \$7 \$47,147 LAKE 33 6 \$7 \$47,147 LAKE 33 6 \$7 \$47,147 LAKE 33 16 \$1,175,244 MADISON 133 18 \$176,707 MCCONE 53 7 \$52,233 MEAGHER 56 9 \$101,266 MISSOULA 1,636 114 \$5,432,247 MINIERAL 237 16 \$232,572 MINIERAL 151 10 \$20,944 MINIERAL 237 16 \$232,572 MINISOULA 1,636 114 \$5,432,247 MINIERAL 237 16 \$32,572 MINIERAL 237 16 \$32,572 MINIERAL 152 39 \$1,175,244 MINIERAL 237 16 \$232,572 MINIERAL 237 16 \$232,572 MINIERAL 247 MINIERAL 257 MINIE	CARTER							
CHOUTEAU 67 12 \$105,906 CUSTER 331 30 \$1,039,547 DANIELS 68 8 \$62,328 DAWSON 231 17 \$885,193 DEER LODGE 307 31 \$42,232 FALLON 85 9 \$236,098 FERGUS 207 25 \$66,967 FLATHEAD 1,541 98 \$4,800,901 GALLATIN 911 84 \$3,092,578 GARFIELD 13 2 \$32,848 GLACIER 160 11 \$42,2054 GOLDEN VALLEY 17 4 \$32,148 GLACIER 46 7 \$53,927 HILL 458 33 \$1,071,940 JUDITH BASIN 36 7 \$47,147 LAKE 33 6 \$17,337 LAKE 33 6 \$17,337 LAKE 33 6 \$17,337 LAKE 33 6 \$17,337 LAKE 33 16 \$17,337 LIBERTY 23 4 \$21,611 LIBERTY 23 4 \$21,611 LIBERTY 23 4 \$21,611 LIBERTY 33 18 \$7,070 MCCONE 53 7 \$57,233 MADISON 133 18 \$17,07,070 MCCONE 55 9 \$101,266 MINERAL 237 16 \$325,726 MISSOULA 1,636 114 \$5,432,247 MUSSELSHELL 113 10 \$200,477 PARK 312 33 \$20,0528 POWDER RIVER 50 4 \$115,796 POWDER RIVER 50 4 \$115,796 POWDER RIVER 50 4 \$115,796 POWDER RIVER 50 5 4 \$115,796 POWDER RIVER 50 5 5 9 \$101,266 MISSOULA 1,636 114 \$5,432,247 MUSSELSHELL 113 10 \$200,477 PARK 322 33 \$22,917 PARK 323 34 \$24,911 PARTHER 50 5 5 11 \$22,917 PARK 323 54,917 PARK 323 54,917 PAR		-						
CUSTER								
DANIELS 58 8 \$62,328 DAWSON 231 17 \$858,193 DEER LODGE 307 31 \$864,322 FALLON 85 9 \$230,098 FERGUS 207 25 \$562,967 FERGUS 207 25 \$562,967 FLATHEAD 1,541 98 \$4,800,901 GALLATIN 911 84 \$3,092,578 GARFIELD 13 2 \$32,834 GLACIER 160 111 \$423,044 GLACIER 160 111 \$423,044 GRAPIELD 17 4 \$32,214 GRANITE 46 7 \$35,927 HILL 458 33 \$1,071,940 GRANITE 46 7 \$53,927 HILL 458 33 \$1,071,940 JUDITH BASIN 36 7 \$47,147 LAKE 33 6 \$17,337 LEWIS AND CLARK 1,14								
DAWSON								
DEER LODGE								
FALLON 85 9 \$236,098 FERGUS 207 25 \$562,967 FLATHEAD 1,541 98 \$4,800,901 GALLATIN 911 84 \$3,002,578 GARFIELD 13 2 \$32,284 GALCHER 160 11 \$423,054 GOLDEN VALLEY 17 4 \$32,148 GOLDEN VALLEY 17 4 \$32,214 GOLDEN VALLEY 14 \$32,214 \$32,214 LEWIS AND CLARK 1,142 83 \$4,666,811								
FERGUS								
FLATHEAD								
GALLATIN 911 84 \$3,092,578 GARFIELD 13 2 \$32,834 GLACIER 160 11 \$42,004 GOLDEN VALLEY 17 4 \$32,148 GRANITE 46 7 \$53,927 HILL 458 33 \$1,071,940 JEFFERSON 145 16 \$387,302 JEFFERSON 146 \$387,302 \$4 \$17,172 JEFFERSON 146 16 \$387,302 \$4 \$17,174 JEFFERSON 146 \$17,333 \$4 \$16,068,811 \$111 \$16 \$17,537 \$16 \$17,537 \$16 \$17,572 \$16 \$17,572 \$16 \$17,572 \$16								
GARFIELD		1,541	98	\$4,800,901				
GLACIER		911	84	\$3,092,578				
GOLDEN VALLEY	GARFIELD	13	2	\$32,834				
GRANITE 46 7 \$53,927 HILL 458 33 \$1,071,940 JEFFERSON 145 16 \$387,302 JUDITH BASIN 36 7 \$47,147 LAKE 33 6 \$17,337 LEWIS AND CLARK 1,142 83 \$4,066,811 LIBERTY 23 4 \$21,611 LINCOLN 562 40 \$1,175,284 MADISON 133 18 \$176,707 MCCONE 53 7 \$57,233 MEAGHER 56 9 \$101,266 MISSOULA 1,636 114 \$5,432,247 MUSSELSHELL 113 10 \$208,457 PARK 312 33 \$824,917 PARK 312 33 \$824,917 POWDELUM 6 2 \$5,029 PHILLIPS 112 15 \$244,034 POWDER RIVER 50 4 \$115,796 POWELL <t< td=""><td>GLACIER</td><td>160</td><td>11</td><td>\$423,054</td></t<>	GLACIER	160	11	\$423,054				
HILL	GOLDEN VALLEY	17	4	\$32,148				
JEFFERSON	GRANITE	46	7	\$53,927				
JUDITH BASIN 36	HILL	458	33	\$1,071,940				
JUDITH BASIN 36	JEFFERSON	145	16	\$387.302				
LAKE 33 6 \$17,337 LEWIS AND CLARK 1,142 83 \$4,066,811 LIBERTY 23 4 \$21,611 LINCOLN 562 40 \$1,175,284 MADISON 133 18 \$176,707 MCCONE 53 7 \$57,233 MEAGHER 56 9 \$101,266 MINERAL 237 16 \$325,723 MISSOULA 1,636 114 \$5,432,247 MUSSELSHELL 113 10 \$208,457 PARK 312 33 \$824,917 PETROLEUM 6 2 \$5,029 PHILLIPS 112 15 \$244,034 PONDERA 82 13 \$200,528 POWBELL 146 14 \$358,144 PRAIRIE 16 3 \$23,044 PRAIRIE 16 3 \$23,044 ROSEVELT 382 22 \$1,628,756 ROSEBUD	JUDITH BASIN		7					
LEWIS AND CLARK	LAKE							
LIBERTY 23 4 \$21,611 LINCOLN 562 40 \$1,175,284 MADISON 133 18 \$176,707 MCCONE 53 7 \$57,233 MEAGHER 56 9 \$101,266 MINERAL 237 16 \$325,726 MISSOULA 1,636 114 \$5,432,247 MUSSELSHELL 113 10 \$208,457 PARK 312 33 \$824,917 PETROLEUM 6 2 \$5,029 PHILLIPS 112 15 \$244,034 PONDERA 82 13 \$200,528 POWDER RIVER 50 4 \$115,796 POWELL 146 14 \$358,814 PRAIRIE 16 3 \$23,044 RAVALLI 522 39 \$1,379,169 RICHLAND 348 24 \$1,993,555 ROSEBUD 175 18 \$428,013 SANDERS <td< td=""><td></td><td></td><td></td><td></td></td<>								
LINCOLN 562 40 \$1,175,284 MADISON 133 18 \$176,707 MCCONE 53 7 \$57,233 MEAGHER 56 9 \$101,266 MINERAL 237 16 \$325,726 MISSOULA 1,636 114 \$5,432,247 MUSSELSHELL 113 10 \$208,457 PARK 312 33 \$824,917 PETROLEUM 6 2 \$5,029 PHILLIPS 112 15 \$224,034 PONDERA 82 13 \$200,528 POWELL 146 14 \$358,814 PRAIRIE 16 3 \$23,044 ROWELL 146 14 \$358,814 PRAIRIE 16 3 \$23,044 ROSEVELT 382 22 \$1,628,756 ROSEVELT 382 22 \$1,628,756 ROSEBUD 175 18 \$428,013 SANDERS 22								
MADISON 133 18 \$176,707 MCCONE 53 7 \$57,233 MEAGHER 56 9 \$101,266 MINERAL 237 16 \$325,726 MISSOULA 1,636 114 \$5,432,247 MUSSELSHELL 113 10 \$208,457 PARK 312 33 \$824,917 PETROLEUM 6 2 \$5,029 PHILLIPS 112 15 \$244,034 PONDERA 82 13 \$200,528 POWBER RIVER 50 4 \$115,796 POWBLL 146 14 \$358,814 POWELL 146 14 \$358,814 RAVALLI 522 39 \$1,379,169 RICHLAND 348 24 \$1,993,555 ROSEVELT 382 22 \$1,628,766 ROSEVELT 382 22 \$1,628,766 ROSEBUD 175 18 \$428,013 SHERIDAN			· ·					
MCCONE 53 7 \$57,233 MEAGHER 56 9 \$101,266 MINERAL 237 16 \$325,726 MISSOULA 1,636 114 \$5,432,247 MUSSELSHELL 113 10 \$208,457 PARK 312 33 \$824,917 PETROLEUM 6 2 \$5,029 PHILLIPS 112 15 \$244,034 PONDERA 82 13 \$200,528 POWDER RIVER 50 4 \$115,799 POWELL 146 14 \$358,814 PRAIRIE 16 3 \$23,044 RAVALLI 522 39 \$1,379,169 RICHAND 348 24 \$1,939,555 ROSEBUD 175 18 \$428,013 SANDERS 225 19 \$433,145 SHERIDAN 189 15 \$511,25 SILVER BOW 1,122 90 \$3,112,703 STILLWATER			-					
MEAGHER 56 9 \$101,266 MINERAL 237 16 \$325,726 MISSOULA 1,636 114 \$5,432,247 MUSSELSHELL 113 10 \$208,457 PARK 312 33 \$824,917 PETROLEUM 6 2 \$5,029 PHILLIPS 112 15 \$244,034 PONDERA 82 13 \$200,528 POWER RIVER 50 4 \$115,796 POWELL 146 14 \$335,814 PARIRIE 16 3 \$23,044 RAVALLI 522 39 \$1,379,169 RICHLAND 348 24 \$1,993,555 ROSEVELT 382 22 \$1,628,756 ROSEBUD 175 18 \$428,013 SANDERS 225 19 \$433,145 SHERIDAN 189 15 \$511,125 SILVER BOW 1,122 90 \$3,112,703 STILLWATE								
MINERAL 237 16 \$325,726 MISSOULA 1,636 114 \$5,432,247 MUSSELSHELL 113 10 \$208,457 PARK 312 33 \$824,917 PETROLEUM 6 2 \$5,029 PHILLIPS 112 15 \$244,034 PONDERA 82 13 \$200,528 POWER RIVER 50 4 \$115,796 POWELL 146 14 \$358,814 PRAIRIE 16 3 \$23,044 RAVALLI 522 39 \$1,379,169 RICHLAND 348 24 \$1,993,555 ROSEBUD 348 24 \$1,993,555 ROSEBUD 175 18 \$428,013 SANDERS 225 19 \$433,145 SHERIDAN 189 15 \$511,125 SILVER BOW 1,122 90 \$3,112,703 STILLWATER 183 16 \$435,172 SWEET								
MISSOULA 1,636 114 \$5,432,247 MUSSELSHELL 113 10 \$208,457 PARK 312 33 \$824,917 PETROLEUM 6 2 \$5,029 PHILLIPS 112 15 \$244,034 PONDERA 82 13 \$200,528 POWBER RIVER 50 4 \$115,796 POWELL 146 14 \$358,814 PRAIRIE 16 3 \$23,044 RAVALLI 522 39 \$1,379,169 RICHLAND 348 24 \$1,993,555 ROSEBUD 348 24 \$1,993,555 ROSEBUD 175 18 \$428,013 SANDERS 225 19 \$433,145 SHERIDAN 189 15 \$511,125 SILVER BOW 1,122 90 \$3,112,703 STILLWATER 183 16 \$435,172 SWEET GRASS 58 6 \$136,940 TE								
MUSSELSHELL 113 10 \$208,457 PARK 312 33 \$824,917 PETROLEUM 6 2 \$5,029 PHILLIPS 112 15 \$244,034 PONDERA 82 13 \$200,528 POWER RIVER 50 4 \$115,796 POWELL 146 14 \$358,814 PRAIRIE 16 3 \$23,044 RAVALLI 522 39 \$1,379,169 RICHLAND 348 24 \$1,993,555 ROSEBUD 348 24 \$1,993,555 ROSEBUD 175 18 \$428,013 SHERIDAN 189 15 \$511,125 SHERIDAN 189 15 \$511,25 SILVER BOW 1,122 90 \$3,112,703 STILLWATER 183 16 \$435,172 SWEET GRASS 58 6 \$136,940 TETON 90 13 \$137,852 TOOLE								
PARK 312 33 \$824,917 PETROLEUM 6 2 \$5,029 PHILLIPS 112 15 \$244,034 PONDERA 82 13 \$200,528 POWDER RIVER 50 4 \$115,796 POWELL 146 14 \$358,814 PRAIRIE 16 3 \$23,044 RAVALLI 522 39 \$1,379,169 RICHLAND 348 24 \$1,993,555 ROSEVELT 382 22 \$1,628,756 ROSEBUD 175 18 \$428,013 SANDERS 225 19 \$433,145 SHERIDAN 189 15 \$511,125 SILVER BOW 1,122 90 \$3,112,703 STILLWATER 183 16 \$435,172 SWEET GRASS 58 6 \$136,940 TETON 90 13 \$137,852 TOOLE 159 19 \$371,369 VALLEY								
PETROLEUM 6 2 \$5,029 PHILLIPS 112 15 \$244,034 PONDERA 82 13 \$200,528 POWDER RIVER 50 4 \$115,796 POWELL 146 14 \$358,814 PRAIRIE 16 3 \$23,044 RAVALLI 522 39 \$1,379,169 RICHLAND 348 24 \$1,993,555 ROSEVELT 382 22 \$1,628,756 ROSEBUD 175 18 \$428,013 SANDERS 225 19 \$433,145 SHERIDAN 189 15 \$511,125 SILVER BOW 1,122 90 \$3,112,703 STILLWATER 183 16 \$435,172 SWEET GRASS 58 6 \$136,940 TETON 90 13 \$137,852 TOOLE 159 19 \$371,369 TREASURE 5 1 *** VALLEY								
PHILLIPS 112 15 \$244,034 PONDERA 82 13 \$200,528 POWDER RIVER 50 4 \$115,796 POWELL 146 14 \$358,814 PRAIRIE 16 3 \$23,044 RAVALLI 522 39 \$1,379,169 RICHLAND 348 24 \$1,993,555 ROSEVELT 382 22 \$1,628,756 ROSEBUD 175 18 \$428,013 SANDERS 225 19 \$433,145 SHERIDAN 189 15 \$511,125 SHERIDAN 189 15 \$511,125 SILVER BOW 1,122 90 \$3,112,703 STILLWATER 183 16 \$435,172 SWEET GRASS 58 6 \$136,940 TETON 90 13 \$137,852 TOOLE 159 19 \$371,369 TREASURE 5 1 *** VALLEY								
PONDERA 82 13 \$200,528 POWDER RIVER 50 4 \$115,796 POWELL 146 14 \$358,814 PRAIRIE 16 3 \$23,044 RAVALLI 522 39 \$1,379,169 RICHLAND 348 24 \$1,993,555 ROSEVELT 382 22 \$1,628,756 ROSEBUD 175 18 \$428,013 SANDERS 225 19 \$433,145 SHERIDAN 189 15 \$511,125 SILVER BOW 1,122 90 \$3,112,703 STILLWATER 183 16 \$435,172 SWEET GRASS 58 6 \$136,940 TETON 90 13 \$137,852 TOOLE 159 19 \$371,369 TREASURE 5 1 *** VALLEY 163 20 \$404,061 WHEATLAND 58 9 \$110,178 WIBAUX								
POWDER RIVER 50 4 \$115,796 POWELL 146 14 \$358,814 PRAIRIE 16 3 \$23,044 RAVALLI 522 39 \$1,379,169 RICHLAND 348 24 \$1,993,555 ROOSEVELT 382 22 \$1,628,756 ROSEBUD 175 18 \$428,013 SANDERS 225 19 \$433,145 SHERIDAN 189 15 \$511,125 SILVER BOW 1,122 90 \$3,112,703 STILLWATER 183 16 \$435,172 SWEET GRASS 58 6 \$136,940 TETON 90 13 \$137,852 TOOLE 159 19 \$371,369 TREASURE 5 1 *** VALLEY 163 20 \$404,061 WHEATLAND 58 9 \$110,178 WIBAUX 35 3 \$136,325 YELLOWSTONE								
POWELL 146 14 \$358,814 PRAIRIE 16 3 \$23,044 RAVALLI 522 39 \$1,379,169 RICHLAND 348 24 \$1,993,555 ROSEVELT 382 22 \$1,628,756 ROSEBUD 175 18 \$428,013 SANDERS 225 19 \$433,145 SHERIDAN 189 15 \$511,125 SILVER BOW 1,122 90 \$3,112,703 STILLWATER 183 16 \$435,172 SWEET GRASS 58 6 \$136,940 TETON 90 13 \$137,852 TOOLE 159 19 \$371,369 TREASURE 5 1 *** VALLEY 163 20 \$404,061 WHEATLAND 58 9 \$110,178 WIBAUX 35 3 \$136,325 YELLOWSTONE 2,974 159 \$11,187,304								
PRAIRIE 16 3 \$23,044 RAVALLI 522 39 \$1,379,169 RICHLAND 348 24 \$1,993,555 ROSEVELT 382 22 \$1,628,756 ROSEBUD 175 18 \$428,013 SANDERS 225 19 \$433,145 SHERIDAN 189 15 \$511,125 SILVER BOW 1,122 90 \$3,112,703 STILLWATER 183 16 \$435,172 SWEET GRASS 58 6 \$136,940 TETON 90 13 \$137,852 TOOLE 159 19 \$371,369 TREASURE 5 1 *** VALLEY 163 20 \$404,061 WHEATLAND 58 9 \$110,178 WIBAUX 35 3 \$136,325 YELLOWSTONE 2,974 159 \$11,187,304			·					
RAVALLI 522 39 \$1,379,169 RICHLAND 348 24 \$1,993,555 ROOSEVELT 382 22 \$1,628,756 ROSEBUD 175 18 \$428,013 SANDERS 225 19 \$433,145 SHERIDAN 189 15 \$511,125 SILVER BOW 1,122 90 \$3,112,703 STILLWATER 183 16 \$435,172 SWEET GRASS 58 6 \$136,940 TETON 90 13 \$137,852 TOOLE 159 19 \$371,369 TREASURE 5 1 *** VALLEY 163 20 \$404,061 WHEATLAND 58 9 \$110,178 WIBAUX 35 3 \$136,325 YELLOWSTONE 2,974 159 \$11,187,304		146	14	\$358,814				
RICHLAND 348 24 \$1,993,555 ROOSEVELT 382 22 \$1,628,756 ROSEBUD 175 18 \$428,013 SANDERS 225 19 \$433,145 SHERIDAN 189 15 \$511,125 SILVER BOW 1,122 90 \$3,112,703 STILLWATER 183 16 \$435,172 SWEET GRASS 58 6 \$136,940 TETON 90 13 \$137,852 TOOLE 159 19 \$371,369 TREASURE 5 1 *** VALLEY 163 20 \$404,061 WHEATLAND 58 9 \$110,178 WIBAUX 35 3 \$136,325 YELLOWSTONE 2,974 159 \$11,187,304		16	3	\$23,044				
ROOSEVELT 382 22 \$1,628,756 ROSEBUD 175 18 \$428,013 SANDERS 225 19 \$433,145 SHERIDAN 189 15 \$511,125 SILVER BOW 1,122 90 \$3,112,703 STILLWATER 183 16 \$435,172 SWEET GRASS 58 6 \$136,940 TETON 90 13 \$137,852 TOOLE 159 19 \$371,369 TREASURE 5 1 *** VALLEY 163 20 \$404,061 WHEATLAND 58 9 \$110,178 WIBAUX 35 3 \$136,325 YELLOWSTONE 2,974 159 \$11,187,304	RAVALLI	522	39	\$1,379,169				
ROSEBUD 175 18 \$428,013 SANDERS 225 19 \$433,145 SHERIDAN 189 15 \$511,125 SILVER BOW 1,122 90 \$3,112,703 STILLWATER 183 16 \$435,172 SWEET GRASS 58 6 \$136,940 TETON 90 13 \$137,852 TOOLE 159 19 \$371,369 TREASURE 5 1 *** VALLEY 163 20 \$404,061 WHEATLAND 58 9 \$110,178 WIBAUX 35 3 \$136,325 YELLOWSTONE 2,974 159 \$11,187,304		348	24	\$1,993,555				
SANDERS 225 19 \$433,145 SHERIDAN 189 15 \$511,125 SILVER BOW 1,122 90 \$3,112,703 STILLWATER 183 16 \$435,172 SWEET GRASS 58 6 \$136,940 TETON 90 13 \$137,852 TOOLE 159 19 \$371,369 TREASURE 5 1 *** VALLEY 163 20 \$404,061 WHEATLAND 58 9 \$110,178 WIBAUX 35 3 \$136,325 YELLOWSTONE 2,974 159 \$11,187,304	ROOSEVELT	382	22	\$1,628,756				
SHERIDAN 189 15 \$511,125 SILVER BOW 1,122 90 \$3,112,703 STILLWATER 183 16 \$435,172 SWEET GRASS 58 6 \$136,940 TETON 90 13 \$137,852 TOOLE 159 19 \$371,369 TREASURE 5 1 *** VALLEY 163 20 \$404,061 WHEATLAND 58 9 \$110,178 WIBAUX 35 3 \$136,325 YELLOWSTONE 2,974 159 \$11,187,304	ROSEBUD	175	18	\$428,013				
SILVER BOW 1,122 90 \$3,112,703 STILLWATER 183 16 \$435,172 SWEET GRASS 58 6 \$136,940 TETON 90 13 \$137,852 TOOLE 159 19 \$371,369 TREASURE 5 1 *** VALLEY 163 20 \$404,061 WHEATLAND 58 9 \$110,178 WIBAUX 35 3 \$136,325 YELLOWSTONE 2,974 159 \$11,187,304	SANDERS	225	19	\$433,145				
SILVER BOW 1,122 90 \$3,112,703 STILLWATER 183 16 \$435,172 SWEET GRASS 58 6 \$136,940 TETON 90 13 \$137,852 TOOLE 159 19 \$371,369 TREASURE 5 1 *** VALLEY 163 20 \$404,061 WHEATLAND 58 9 \$110,178 WIBAUX 35 3 \$136,325 YELLOWSTONE 2,974 159 \$11,187,304	SHERIDAN	189	15	\$511,125				
STILLWATER 183 16 \$435,172 SWEET GRASS 58 6 \$136,940 TETON 90 13 \$137,852 TOOLE 159 19 \$371,369 TREASURE 5 1 *** VALLEY 163 20 \$404,061 WHEATLAND 58 9 \$110,178 WIBAUX 35 3 \$136,325 YELLOWSTONE 2,974 159 \$11,187,304				\$3,112,703				
SWEET GRASS 58 6 \$136,940 TETON 90 13 \$137,852 TOOLE 159 19 \$371,369 TREASURE 5 1 *** VALLEY 163 20 \$404,061 WHEATLAND 58 9 \$110,178 WIBAUX 35 3 \$136,325 YELLOWSTONE 2,974 159 \$11,187,304	STILLWATER	· ·		\$435,172				
TETON 90 13 \$137,852 TOOLE 159 19 \$371,369 TREASURE 5 1 ** VALLEY 163 20 \$404,061 WHEATLAND 58 9 \$110,178 WIBAUX 35 3 \$136,325 YELLOWSTONE 2,974 159 \$11,187,304								
TOOLE 159 19 \$371,369 TREASURE 5 1 *** VALLEY 163 20 \$404,061 WHEATLAND 58 9 \$110,178 WIBAUX 35 3 \$136,325 YELLOWSTONE 2,974 159 \$11,187,304								
TREASURE 5 1 ** VALLEY 163 20 \$404,061 WHEATLAND 58 9 \$110,178 WIBAUX 35 3 \$136,325 YELLOWSTONE 2,974 159 \$11,187,304								
VALLEY 163 20 \$404,061 WHEATLAND 58 9 \$110,178 WIBAUX 35 3 \$136,325 YELLOWSTONE 2,974 159 \$11,187,304				ψοι 1,009 **				
WHEATLAND 58 9 \$110,178 WIBAUX 35 3 \$136,325 YELLOWSTONE 2,974 159 \$11,187,304				¢ ለበለ በድላ				
WIBAUX 35 3 \$136,325 YELLOWSTONE 2,974 159 \$11,187,304								
YELLOWSTONE 2,974 159 \$11,187,304								
GRAND TOTAL 18,824 1,472 57,100,751		·						
	GRAND TOTAL	18,824	1,472	57,100,751				

^{**}Confidential tax information (only one licensed gambling location in this county)